



 $\bigoplus$ 





# QUICK REFERENCE SHEET



## CRYSTAL MINES

MAGICAL GLADE

Mining: If you end your turn on a mine, gain one mana crystal of the color that the mine produces to your Inventory.

Healing Essence: If you end your turn on a magical glade,

you can throw away one Wound card from your hand or

discard pile. This is not the same as Healing and the effect

Imbued With Magic: If you start your turn on a magical

glade during the day, you gain a gold mana token. If you start

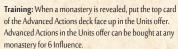


#### **MONASTERY**

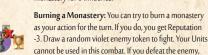
Recruiting: Units with the monastery icon can be recruited here.



Healing: You can buy 1 point of Healing for 2 Influence



mark the space with a Shield token and get an Artifact as



your reward. The monastery is now destroyed.



# SPAWNING GROUNDS

While Unconquered: You may enter the spawning grounds as your action for the turn. If you do, draw two brown enemy tokens and fight them. If you fail to defeat them both, any undefeated tokens remain face up on the space and any defeated enemies are replaced with a new face down brown enemy token - next time a player chooses to enter the grounds, he reveals and fights these tokens.



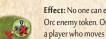
Reward: If you defeat both enemies, mark the space as conquered with your Shield token and gain an Artifact and three random mana crystals as your reward. Roll a mana die three times to determine their color. If gold is rolled, you choose the color you gain; if black is rolled you get Fame +1 instead of a crystal.



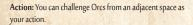
## your turn on a magical glade during the Night, you gain a black mana token

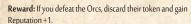
cannot be combined with other Healing effects.

MAURAUDING ORCS When Revealed: Place a green Orc enemy token face up on this space.



Effect: No one can enter a space that is occupied by an Orc enemy token. Orcs can be provoked into combat by a player who moves from one space adjacent to them to another space adjacent to them.







#### MAGE TOWER

When Revealed: Place a violet enemy token face down on this space. The token is revealed during the Day if a player is adjacent to it.



While Unconquered: Can be assaulted and you get Reputation -1. The defending enemy is fortified. If successfully assaulted, mark it with a Shield token and gain a Spell as your reward.



While Conquered: Any player can recruit Units and buy Spells here. Spells can be bought for 7 Influence plus a mana that is the same color as the Spell being bought.



## DUNGEON

While Unconquered: You can enter a dungeon as your action for the turn. If you do, reveal a brown enemy token and fight it. Night rules apply for this combat and Units cannot be used. If you defeat the enemy, mark the space with a Shield token and roll a mana die to determine your reward. For gold or black, gain a Spell; otherwise, gain an Artifact.



While Conquered: You can enter a conquered dungeon to fight a random brown enemy token with the same limitations (Night and no Units). If you defeat it, you get no reward (other than the Fame) and you do not mark the space with a Shield token.



# **DRACONUM**

When Revealed: Place a red Draconum enemy token face up on this space.



Effect: No one can enter a space that is occupied by a Draconum enemy token. Draconum can be provoked into combat by a player who moves from one space adjacent to it to another space adjacent to it.



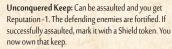
Action: You can challenge a Draconum from an adjacent space as your action.

Reward: If you defeat the Draconum, discard its token and gain Reputation +2.



#### KEEP

When Revealed: Place a grey enemy token face down on this space. This token is revealed during the Day if a player is adjacent to it.





Other Players' Keeps: Can be assaulted and you get Reputation -1. If the owner is not present, draw a random grey enemy token as the defenders. They are fortified. If successful, you get half Fame (rounded up) for defeating the defenders and you replace the owner's Shield token with one of your own.



Your Keep: You can recruit Units with the keep icon here If you end your turn on or adjacent to a keep you own, your Hand limit is 1 higher for each Keep you own.



#### TOMB

While Unconquered: You can enter a tomb as your action for the turn. If you do, draw a red Draconum enemy token to fight. Night rules apply for this combat, and Units cannot be used. If you defeat the enemy, mark the tomb with a Shield token and gain one Spell and one Artifact as your reward. Otherwise, discard the enemy token.

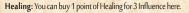


While Conquered: You can enter a conquered dungeon to fight a random red enemy token with the same limitations (Night and no Units). If you defeat it, you get no reward (other than the Fame) and you do not mark the space with a Shield token.



#### VILLAGE

Recruiting: Units with the village icon can be recruited here.





Plundering: You can plunder a village during another player's turn. You can only plunder a village once between each of your turns. If you do, draw two cards and you get



# MONSTER DEN

While Unconquered: You may enter a monster den as your action for the turn. If you do, draw a brown enemy token to fight. If you fail to defeat it, leave the enemy token face up on the space. Next time a player chooses to enter the den, he fights this token.



Reward: If you defeat the enemy, mark the space as conquered with your Shield token and get two random mana crystals as your reward. Roll a mana die two times to determine their color. If gold is rolled, you choose the color you gain; if black is rolled you get Fame +1 instead



#### ANCIENT RUINS

When Revealed: Place a yellow token here face up if it is Day, face down if it is Night. A face down token is revealed at the start of the next Day Round, or if someone enters the space.



While Unconquered: You can enter the ancient ruins as your action for the turn. There will either be an altar there, or enemies to fight.



Altar: You can pay 3 mana of the color shown on the yellow token as tribute to the altar. If you do, mark the space with a Shield token and gain 7 Fame as your reward.

Enemies: Draw the enemies depicted on the yellow token and fight them. Any undefeated enemies remain on the space and can be fought later. If you defeat the last enemy here, mark the space with a Shield token and get the reward depicted on the yellow token.







#### WALLS

Movement: To cross a wall on the map, you have to pay 1 extra Move point. Terrain discounts cannot negate this extra cost. Walls have no effect on movement invoked directly by an effect (Flight, etc).



Combat: When challenging rampaging enemies across a wall, consider the enemies to be fortified (walls count as site fortifications). When attacking another player or Volkare across a wall, consider the target to be fortified. When assaulting a fortified site across a wall, consider the garrison to be double fortified.

Provoking: Your move does not provoke rampaging enemies if the target space of that move is separated from the enemy by a wall (i.e. rampaging enemies never attack you across a wall).



# **DEEP MINES**

Mining: If you end your turn on a mine, choose and gain one mana crystal of one of the colors that the mine produces to your Inventory.



## REFUGEE CAMP

Recruiting: You can interact to recruit Units here. For purposes of recruiting, you may consider this to be any of the depicted sites. Units that require more advanced sites for recruitment have their cost increased.



For Units that can be recruited on multiple sites, choose the cheapest option.



#### MAZE

Entering: You may enter a maze as your action. If you do so, you may choose one ready unwounded Unit to accompany you. You cannot use any Unit other than the chosen one during the entire action. Then choose a path and fight.



**Choosing Path:** Pay 2, 4, or 6 Move. (Move points left from the Move phase cannot be used for this.)



Combat: Draw and fight a tan enemy token. Whether you defeat it or not, discard it afterwards (next time, a new token will be drawn).

Reward: If you defeat it, claim your reward according to the amount of Move points you have paid: Two crystals of your choice, a Spell, or an Artifact.

Put your shield on the corresponding spot on the map to mark this path as conquered.

Partially Conquered: Another player may enter the maze, but will have to choose another path. No player may successfully conquer the same maze twice, and each path may be conquered only once.



#### LABYRINTH

Entering: You may enter a labyrinth as your action. If you do so, you may choose one ready unwounded Unit to accompany you. You cannot use any Unit other than the chosen one during the entire action. Then choose a path and foht



**Choosing Path:** Pay 2, 4, or 6 Move. (Move points left from the Move phase cannot be used for this.)



Combat: Draw and fight a red Draconum enemy token.
Whether you defeat it or not, discard it afterwards (next time, a new token will be drawn).

Reward: If you defeat it, claim your reward according to the amount of Move points you have paid: Two crystals of your choice, a Spell, or an Artifact. In all three cases, you also gain an Advanced Action. Put your shield on the corresponding spot on the map to mark this path as conquered.

Partially Conquered: Another player may enter the labyrinth, but will have to choose another path. No player may successfully conquer the same labyrinth twice, and each path may be conquered only once.



## HIDDEN VALLEY TILE

Healing Essence: If you end your turn on a Hidden Valley Tile, you can throw away one Wound card from your hand or discard pile. This is not the same as Healing and the effect cannot be combined with other Healing effects.

Imbued With Magic: If you start your turn on a Hidden Valley Tile during the day, you gain a gold mana token. If you start your turn on a Hidden Valley Tile during the Night, you gain a black mana token.

Movement: The move cost of the hidden valley space is 2.



## **NECROPOLIS TILE**

**Eternal Night:** During the Day, Night rules apply in a Necropolis Tile.

**Imbued With Magic:** At Night, if you start your turn on a Necropolis Tile, then you gain a black mana token.

Movement: The move cost of the necropolis space is 2.



## **GRAVEYARD TILE**

**Eternal Night:** During the Day, Night rules apply in a graveyard.

Imbued With Magic: At Night, if you start your turn in a graveyard, then you gain a black mana token.

Movement: The move cost of the graveyard space is determined by the terrain type shown on the space it covers (just like a ruins tile). The fact that Night rules apply while in a graveyard does not affect the Move cost of the terrain it is in (so to move into a forest space that has a graveyard in it will still cost 3 Move points during the day).



#### DEFENSIVE



Fortified — Only Siege Attacks can be used against this enemy in the Ranged and Siege Attacks phase (no attacks at all if it also defends a fortified site).



**Physical Resistance** – All physical Attacks (incl. cards played sideways) are inefficient (halved).



Fire Resistance – All Fire Attacks are inefficient (halved). The enemy ignores any non-Attack effects of red cards or Unit abilities powered by red mana.



Ice Resistance — All Ice Attacks are inefficient (halved). The enemy ignores any non-Attack effects of blue cards or Unit abilities powered by blue mana.



Both Fire and Ice Resistance – Also all Cold Fire Attacks are inefficient (halved).



Elusive – An elusive enemy has an increased Armor value. The lower value is used only in the Attack phase, and only if all of the enemy attacks are successfully Blocked. Any Armor modifications apply to both values.



**Unfortified** – All site fortifications are ignored for such an enemy.



Arcane Immunity – The enemy is not affected by any non-Attack/Block effects. Effects that directly affect enemy attacks still apply.



Defense — The first enemy that you attack in combat (either in the Ranged phase or the normal Attack phase) has its Armor value increased by the value of the Defend ability, until the end of that combat.

#### **OFFENSIVE**



Fire Attack — Only Ice and Cold Fire Blocks are efficient when blocking this (others are halved).



Ice Attack – Only Fire and Cold Fire Blocks are efficient when blocking this (others are halved).



Cold Fire Attack – Only Cold Fire Blocks are efficient when blocking this (others are halved).



Summon Attack — At the start of the Block phase, draw a random brown token for this enemy. It replaces the enemy in the Block and Assign Damage phases, then it is discarded.



Swift – To block this enemy, you need twice as much Block as its Attack value.



**Brutal** – If unblocked, it deals twice as much damage as its Attack value.



**Poison** – If a Unit gets wounded because of an attack from an enemy with Poison, it is given two Wound cards instead of one.

For each Wound a Hero takes into his hand from a Poisonous attack, he also puts one Wound into his discard pile.



Paralyze — If a Unit gets wounded because of an attack from an enemy with Paralyze, it is immediately destroyed (removed from the game).

If a Hero takes one or more Wounds into his hand from a Paralyzing attack, he must immediately discard any non-Wound cards from his hand.



Assassination – Damage from this attack cannot be assigned to Units; if unblocked, it has to be all assigned to the hero.



Cumbersome — In the Block phase, you may spend Move points; for each Move point spent, the attack is reduced by 1 for the rest of the turn. An attack reduced to 0 is considered successfully blocked.



Vampiric — An enemy with the Vampiric ability has its Armor value increased by 1, for the rest of the combat, for each Unit its attacks wound and for each Wound its attacks cause to be added to a player's hand.

# **UNIT RESISTANCES**



Physical Resistance – Makes the Unit less vulnerable to physical Attacks of enemies and physical Attacks of an opponent.



Fire Resistance — Makes the Unit less vulnerable to Fire Attacks of enemies and Fire Attacks of an opponent. It also ignores non-Attack effects of opponents' red cards or Unit abilities powered by red mana.



Ice Resistance – Makes the Unit less vulnerable to Ice Attacks of enemies and Ice Attacks of an opponent. It also ignores non-Attack effects of opponents' blue cards or Unit abilities powered by blue mana.



Both Fire and Ice Resistance — Also counts as resistance to Cold Fire Attacks of enemies and Cold Fire Attacks of an opponent.

Combat with enemies: If the Unit is assigned damage from an attack it is resistant to, the damage is reduced by its Armor first (without taking Wounds). If any damage remains, continue as normal (wound the Unit and reduce the damage by its Armor again).

Player vs. Player: If the Unit is resistant to at least one element included in the opponent's attack, the opponent has to spend twice as much damage to wound that Unit.



## **MULTIPLE ATTACKS**

Each Attack has to be handled (blocked or get their damage assigned) separately. Effects that prevent an enemy from attacking prevent all his attacks. An enemy is considered "successfully blocked" if all its Attacks are blocked.

© 2015 WizKids/NECA, LLC. All Rights reserved. HeroClix, WizKids, Mage Knight are trademarks of WIZKIDS/NECA, LLC.

